www.vaisala.com

VAISALA

Vaisala Weather Transmitter WXT520 Access to Real Time Weather Data



The WXT520 has an automatic control circuit that switches the heating on at low temperatures.

WXT520

The Vaisala Weather Transmitter WXT520 measures barometric pressure, humidity, precipitation, temperature, and wind speed and direction.

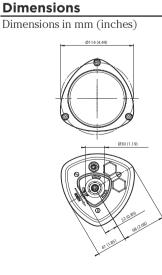
To measure wind speed and direction, the WXT520 has the Vaisala WINDCAP® Sensor that uses ultrasound to determine horizontal wind speed and direction. The array of three equally spaced transducers on a horizontal plane is a Vaisala specific design. Barometric pressure, temperature, and humidity measurements are combined in the PTU module using capacitive measurement for each parameter. It is easy to change the module without any contact with the sensors.

The WXT520 is immune to flooding clogging, wetting, and evaporation losses in the rain measurement.

Measuring Acoustic Precipitation

The WXT520 precipitation measurement is based on the unique Vaisala RAINCAP® Sensor, which detects the impact of individual rain drops. The signals exerting from the impacts are proportional

Dimensions

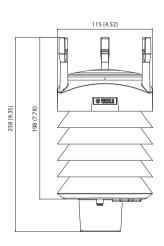


Features/Benefits

- Measures 6 most essential weather parameters
- Applications: weather stations, dense networks, harbors, marinas
- Low power consumption - works also with solar panels
- Compact, light-weight
- Easy to install with one-bolt mounting method
- No moving parts
- Heating available
- Vaisala Configuration Tool for pc
- **USB** connection
- IP66 housing with mounting kit

to the volume of the drops. Hence, the signal from each drop can be converted directly to the accumulated rainfall.

The WXT520 measures accumulated rainfall, rain intensity and duration of the rain - all in real time.



Technical Data

Wind

SPEED	
range	0 60 m/s
response time	250 ms
accuracy	±3% at 10m/s
output resolutions and	0.1 m/s, 0.1km/h,
units	0.1 mph, 0.1 knots
DIRECTION	
azimuth	0 360°
response time	250 ms
accuracy	±3°
output resolution and unit	<u>1°</u>

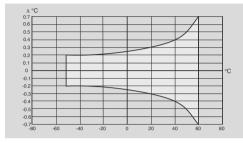
Liquid Precipitation

RAINFALL	cumulative accumulation after the
	latest automatic or manual reset
output resolutions and units	0.01 mm, 0.001 inches
accuracy	5%*
RAINFALL DURATION	counting each ten-second increment
	whenever water droplet is detected
output resolution and unit	10 s
RAIN INTENSITY	one-minute running average in
	ten-second steps
range	0 200 mm/h (broader range with
	reduced accuracy)
output resolutions and units	0.1 mm/h, 0.01 inches/h
HAIL	cumulative amount of hits against
	the collecting surface
output resolutions and units	0.1 hits/cm ² , 0.01 hits/in ² , 1 hits
HAIL DURATION	counting each ten-second increment
	whenever hailstone is detected
output resolution and unit	10 s
HAIL INTENSITY	one-minute running average
	in ten-second steps
output resolutions and units	0.1 hits/cm ² h 1 hits/in ² h 1 hits/h

output resolutions and units 0.1 hits/cm²h, 1 hits/in²h, 1 hits/h * Due to the nature of the phenomenon, deviations caused by spatial variations may exist in precipitation readings, especially in a short time scale. The accuracy specification does not include possible wind induced errors.

Air Temperature

Range	-52 +60 °C (-60 +140 °F)
Accuracy for sensor at +20 °C	±0.3 °C (±0.5 °F)
Accuracy over temperature range (see graph below)	



Output resolutions and units

0.1 °C, 0.1 °F

Barometric Pressure

Range	600 1100 hPa
Accuracy	±0.5 hPa at 0 +30 °C (+32 +86 °F)
	±1 hPa at -52 +60 °C (-60 +140 °F)
Output resolutions and units	0.1 hPa, 10 Pa, 0.0001 bar,
	0.1 mmHg, 0.01 inHg

Relative Humidity

Range	0 100 %RH
Accuracy	±3 %RH within 0 90 %RH
	±5 %RH within 90 100 %RH
Output resolution and unit	0.1 %RH
General	
Operating temperature	-52 +60 °C (-60 +140 °F)
Storage temperature	-60 +70 °C (-76 +158 °F)

Storage temperature	-60 +70 °C (-76 +158 °F)
Operating voltage	5 32 VDC
Typical power consumption	3 mA at 12 VDC (with defaults)
Heating voltage	5 32 VDC / 5 30 VAC _{RMS})
Serial data interface	SDI-12, RS-232, RS-485, RS-422,
	USB connection,
Weight	650 g (1.43 lb)
Housing	IP65
Housing with mounting kit	IP66

Electromagnetic Compatibility

Complies with EMC standard EN61326-1; Industrial Environment	
IEC standards	IEC 60945/61000-4-2 61000-4-6



Distributed by: Kenelec Scientific Pty Ltd 1300 73 22 33 sales@kenelec.com.au www.kenelec.com.au



Ref. B210417EN-K ©Vaisala 2014 This material is subject to copyright protection, with all copyrights retained by Vaisala and its individual partners. All rights reserved. Any logos and/or product names are trademarks of Vaisala or its individual partners. The reproduction, transfer, distribution or storage of information contained in this brochure in any form without the prior written consent of Vaisala is strictly prohibited. All specifications – technical included – are subject to change without notice.

Scan the code for more information